# INTHEARR

www.intheair.org

## **CORE** Activity

"Cleaner Air Everywhere"

6-8 EDUCATION MODULE



Missouri Botanical Garden

#### **Correlation with Education Standards Summary**

#### Core Activity - Classrooom Game "Cleaner Air Everywhere"

For a narrative description of these standards please refer to the Teacher's Guide.

#### **National Standards**

SOURCE: www.education-world.com/standards

NPH-H 5-8 .1.2 NL-ENG K-12 .3 .4 NS. 5-8 .6 NSS-C 5-8.5

#### **Missouri Show-Me Standards**

SOURCE: www.dese.mo.gov/standards

Performance Standards: GOAL 1: 1, 6, 10 GOAL 3: 1, 2, 3, 5, 6, 8 GOAL 4: 1, 3 Knowledge Standards: CA 1 HPE 5 SC 8 SS 7

© Missouri Botanical Garden, 2004. 3617 Grandel Square St. Louis Missouri 63108

Copies of materials may be reproduced for educational purposes only. Any publication, transmission and/or reproduction (electronic, paper or otherwise) must attribute Missouri Botanical Garden and the U.S. Environmental Protection Agency (U.S. EPA)

Funding was provided by U.S. EPA, with generous support from Missouri Botanical Garden's EarthWays Center, and the 69 reviewers and partners.

## IN THE AIR CORE Activity

#### OVERVIEW

Students will use decision-making skills to identify and select practices to reduce air pollution. In this classroom game, students are divided into teams. Each team represents a town competing to be the next location of a successful environmental theme park. In other cities, this type of park has generated so much revenue that property taxes have been abolished. The planners are looking for a location where residents have a high personal responsibility level for the environment. The ideal town will have low costs associated with living there and good environmental quality. The competing teams will attempt to balance the need for government involvement in managing environmental issues, and the resulting higher costs, with the potential cost of inaction.

#### GOALS

- To illustrate the impact that personal and community decisions have on our environment and our economy
- To compare and contrast actions that can positively or negatively impact the environment

#### **OBJECTIVES**

#### When the activity is completed, students will be able to do the following:

- Develop strategies to reduce his/her exposure to toxic air pollutants.
- Categorize sources of air pollution and give an example of each.

#### MATERIALS

- A copy of the booklet for each student. These can be double sided and saddle stapled (may be re-used).
- Pen or pencil per student.
- One die for each team.
- One copy of the survey and the worksheet (note: the worksheet is two-sided) for each person. For ease of scoring staple survey to the worksheet. Survey to be administered and scored before the first game session.
- One classroom set of "game cards". These can be copied double-sided onto cardstock and cut apart. Using three colors, one for each round, will help keep the cards from getting mixed up.
- Posterboard for scoring, one for each town. These can be displayed in between class sessions. This may be omitted if you are playing the game in one session and score can be kept on the board.
- Art supplies to decorate posters with (also optional).

#### "CLEANER AIR Everywhere"

#### Recommended Grade Level:

6-8

#### Preparation Time:

Approximately 30 minutes is needed to run photocopies and make game pieces. Poster optional. The survey will need to be administered and scored prior to playing the game with the scores ready to be returned to the students at the beginning of play. The identical survey is administered at the end of the game.

#### Presentation Time:

Time will vary depending on Connecting Activities chosen. The game will take approximately 60 minutes including time for brief discussions.

- Make five copies of the collection mat, one for each team. This mat is used to collect play money and pollution point tokens.
- Make one copy per student of game tokens/play money sheet and have students cut them apart.

#### GOAL OF THE GAME

The winning team will have a town with the lowest average pollution in its environment, and the lowest average fee/costs/taxes.

#### Reminder: Distribute surveys and tally before game day.

• Copy the survey and worksheet. If you plan to reuse the booklets, you will need to make an extra set of surveys for the post assessment. Staple the worksheet and the survey together. Have the students complete the survey and put their names on both sheets of paper. Return the survey and worksheet to the teacher. Teacher will score the surveys and mark the scores on the worksheet. Score the survey by adding the numbers of the response selection (e.g., response 1 receives one point, 2 receives two points, 3 receives three points). The teacher will keep the surveys but return the worksheets to the students at the start of the game.

#### PROCEDURE : HOW TO PLAY THE GAME

- 1. Distribute worksheets with the recorded survey scores to each student.
- 2. Divide the class into five teams of three to five students. Each team will represent a town or city council.
- 3. Allow students a few minutes to give their town a name. Have them enter the name on their worksheets and write the town names in columns on the board (see example below). If time allows and you are using posters, give the teams time to decorate them.

"Cleaner Air Everywhere"	Town									
	Pollution Points	Costs/Fees Taxes								
Beginning Situation										
Round One										
Round Two										
Round Three										
Grand Total										

Note: All numbers scored should be team averages.

- 4. Distribute tokens and money to each student. These may be pre-cut or students may cut them apart.
- 5. Distribute die and collection mats to each team.

- 6. Each class member will roll the die to determine the type of car they drive.
- 7. Have each team member record vehicle information on side one of their worksheet. Each player will pay the amount of money owed for his or her car to the "Fee, Taxes, and Costs" pile on the collection mat.

RC	DLL	COST	POLLUTION POINTS	
1	Hybrid Car	\$4	1	
2	New Energy Efficient Car	\$3	2	
3	Used Car/ Good Maintenance	\$2	3	
4	Used Car / Poor Maintenance	\$ 1	4	
5	Sport Utility Vehicle	\$5	5	
6	Roll Again			

8. Each player will add their number of pollution tokens to the "Environment" section of the collection mat and make change as necessary. This amount is the total pollution points from his or her vehicle plus the points from his or her beginning survey. The individual information and the team totals are recorded on students' worksheets.

#### Beginning of Play

- 9. If you are not using posters, create a scoring table on the chalkboard to tally the dollar amounts and the pollution points for all of the teams. Update these scores at the end of each round. Students are to also record this information on the worksheet in the appropriate boxes.
- 10. Teacher will begin the game by reading the opening scenario.

#### Opening Scenario

Each team represents a city or town that is competing to be the next location of a successful environmental theme park. In other cities, this type of park has generated so much revenue that property taxes have been abolished saving each resident thousands of dollars each year. The theme park planners are looking for two main factors at each location:

- a. The ideal town will have a low cost of living.
- b. The ideal town will demonstrate good environmental quality (i.e., clean water and air).

Your job is to balance the need for government involvement to protect the environment, and the resulting higher costs, with the potential cost of inaction. The key to winning the game is to identify and practice individual responsibility so that altogether your town rates well.

- 11. Tell the students that for each round, they will be given time to read the background information contained in the booklet. (You can insert the applicable Connecting Activities at specific points within the rounds.) The teams will be given time to discuss the proposals amongst themselves. After discussion they will vote on the proposals. The teacher will poll each group and record the team vote on the board. Students will record their individual and team decisions on their worksheets and will pay or deduct money and pollution points from the collection mat accordingly.
- 12. Once each team has read the background information, voted on all proposals and all scores are recorded, play proceeds with the cards for Round One. The teacher takes the

first card off of the deck and reads the card for the first team. The card applies only to the team it is read for. If a card requires an answer or a decision, the team will be given a brief amount of time to determine their response. The teams will pay fees to the fee pile, pay pollution points to the Environment pile, or deduct points or monies from these piles and record results on their worksheets. This procedure is repeated for each of the teams. Be sure to remind students to take notes on all the cards played in the round. They will need this information for the wildcard portion of round three. There are ten cards for rounds one and two, allowing two cards per team. There are five cards for round three and the wildcard portion. (Note: Student worksheet contains synopsis explanations for most steps in the game.)

- 13. Play proceeds the same for round two.
- 14. Play proceeds for round three, but this round has only five cards (one per team). After those cards are read and scored, each team will have a wild card opportunity. Begin with the team in last place (the team that has the highest totals) followed by the team with the second highest total, etc. They may choose any single action in the game they have not already taken. This includes votes taken on proposals and any card used throughout the game by the other teams. (The teacher may refer to the proposals and the cards to help remind students of possible choices.) Allow time for the teams to discuss their options amongst themselves. After they have chosen their wild card, their score is tabulated. Wild cards may be used only once. If one team chooses an action that another team desires, the second team must choose again.
- 15. Total all game points for the rounds on student worksheets.
- 16. Have students complete the post survey either in their workbooks or, if you are reusing the workbooks, on a separate copy, and deduct or add points from their teams pollution totals.
- 17. The town with the lowest combined average pollution points and average costs score wins.
- 18. If there is a tie for first place, or if for some other reason there is no clear winner, the tiebreaker will be read. Students on the tied teams are given time to discuss their submission.

#### Tiebreaker

Your town holds a Riding Lawn Mower Rodeo and BBQ each year to raise money and support the local businesses. Hundreds of people show up with their riding lawnmowers to compete. Unfortunately, this event is held in the summer when some of the worst air pollution is registered. This is a big concern for the theme park people; they don't want to locate in a town that disregards an important issue such as air pollution. All of the area citizens are riled up, too. They want their rodeo and BBQ no matter what. It's a tradition. Your job is to write a proposal for a more environmentally friendly event. People will vote for the one that sounds like the most fun and offers a cleaner alternative.

- 19. Each of the tied teams will be given time to write a description of a more environmentally friendly event.
- 20. The submissions are read by the teacher aloud, and then all class members will vote. The winning proposal will be the new location of the theme park.

- 21. Have students discuss the game and how they felt about the decisions they made. Have each team identify the most important decision they made to protect the environment.
- 22. The teams may decorate their posters to show their results.

#### **DISCUSSION QUESTIONS**

- Did anything in the game surprise you?
- Do you feel that the situations in this game were realistic? Why or why not?
- Was it fair that the negative consequences of not protecting the environment (Uh Oh! Cards) only happened to some of the teams? Is this like or unlike real life? Give an example.
- At the end of the game, points were deducted from your environment score if you answered your survey differently. The idea was that greater knowledge about the environment helps to protect it. Do you agree or disagree with this idea? Give examples.
- Can you take an action to reduce your exposure to toxic air pollutants? What might that action be?

#### CONCLUSION

After completing this activity, students conclude that the decisions people make have an impact on the environment and the economy.

#### Name:

Circle your choices.

#### In the Air

#### Where do you believe most air pollution comes from?

- 1. Cars, trucks, and buses (mobile sources).
- 2. Homes and small businesses (area sources).
- 3. Large pollution sources such as factories and power plants (point sources).

#### Air pollutants in the air

- 1. Can pollute land and water.
- 2. Stay in the air.

#### Which of the following statements do you believe to be most true?

- 1. What we do as individuals can reduce pollution.
- 2. Pollution doesn't get better, it only gets worse.

#### The air in the town is

- 1. Much the same in the different neighborhoods.
- 2. Much worse in some neighborhoods than others.

#### Getting around town

#### If you had a choice, how would you choose to get around?

- 1. Take mass transit, (bus, train, or light rail) carpool, walk, or ride my bike.
- 2. Carpool or take mass transit sometimes.
- 3. Take your own car.

#### Shop 'til you drop

#### When shopping, which is most important to you?

- 1. Shopping only in stores that are close to home even if they don't offer the largest selection or the best price.
- 2. Shopping at large stores because they have a better selection and lower prices.
- 3. Shopping at many different stores even if some are out of the area.

#### **Errands**

#### When it is time for your family to run errands, which is most true?

- 1. We are organized and can combine many errands in one trip. (This is called trip chaining.)
- 2. We do things more on the spur of the moment and may make several trips depending on when things are needed.

#### At Home

#### When using products around your home are you most likely to:

- 1. Always read labels on the cleaning products used at home, even ordinary products like bathroom cleaners and window cleaners.
- 2. Only read labels on products you are unfamiliar with. Products that are used in homes are safe when using common sense.
- 3. Not read labels on everyday products that everybody uses. Companies could not sell products if they were not safe.

#### SCORE

с.,

Cleaner Air Everywhere!	Cleaner Air Everywhere!
Cleaner Air Everywhere!	Cleaner Air Everywhere!
Cleaner Air Everywhere!	Cleaner Air Everywhere!
Cleaner Air Everywhere!	Cleaner Air Everywhere!
Cleaner Air Everywhere!	Cleaner Air Everywhere!

#### **Cleaner Air Everywhere**

Round 1	Round 1
<b>Commuter Costs</b> If your city passed the mass transit proposal, you may ride a bus or train operated by your system at no additional fee. If your city has not passed this proposal, you will take your personal car and pay the following rates: hybrid \$1, energy efficient car \$2, used car/good maintenance \$3, used car/poor maintenance \$4, Luxury/Sport Utility Vehicle \$5. Your pollution will increase by one point for every person on your team.	<b>Carpool</b> Everyone in your town carpools to work reducing the commuter miles driven by nearly half. Deduct 2 pollution points per town member and \$1 in costs per town member.
Round 1 Question: What is the name of the federal agency charged with protecting the quality of our land, air, and water? (U.S. Environmental Protection Agency) For a correct answer, you may deduct one point for each team member from either your cost pool or from your pollution points.	Round 1 Shopping Big Box, or chain stores will cost you less money and may have a larger selection of goods to choose from. Small local stores will cost your team \$1 but will reduce your pollution by 2 points per town member. Do you want to shop at local stores? Adjust your scores accordingly.
Round 1 Tax Rebate Business in town is great. You may subtract \$1 for each person on your team from your town's cost pool.	Round 1 Question True or false, mobile sources account for more than half of our hazardous air pollution. ( <i>True</i> ) For a correct answer, you may subtract 1 point for each town member from your pollution total.
Round 1 Golden Opportunity Change Your Car People in your town may change the type of car they drive. Which car will you choose? Each person on the team should deduct/add the point differences of your original points from your pollution points and from your cost column. Re-score your team total.	Round 1 Environment Bonus You may remove one point from your pollution point total for each person in your town.
Round 1 Uh Oh! Every person on your team with a used car needs car repairs Refer to your beginning situation sheet. - If you do not have good maintenance, you pay \$2 - If you have good maintenance, you must pay \$1 Determine your individual costs add together and adjust your team score.	Round 1 Errands What is it called when you combine several errands into one trip? ( <i>Trip chaining</i> ) For a correct answer deduct 1 point for each town member from your pollution point total.

**-**---

Cleaner Air Everywhere!	Cleaner Air Everywhere!
Cleaner Air Everywhere!	Cleaner Air Everywhere!
Cleaner Air Everywhere!	Cleaner Air Everywhere!
Cleaner Air Everywhere!	Cleaner Air Everywhere!
Cleaner Air Everywhere!	Cleaner Air Everywhere!


#### **Cleaner Air Everywhere**

Round 2	Round 2
<ul> <li>Home Remodeling</li> <li>You have a major wood refinishing project. After testing and finding no lead in the painted surface, you choose a safer stripper that does not contain methylene chloride and choose a no VOC paint.</li> <li>Deduct one point for each town member from your pollution point total.</li> </ul>	Spring Cleaning Store bought cleaners cost more money than homemade ones and may contain toxic air pollutants or chemicals that can pollute water if improperly disposed of. You use safer nonpolluting cleaners and reduce your cost total by \$1 per team member. You may also deduct one pollution point for each town member.
Round 2 Uh Oh! Watershed cleanup and water treatment. If your city has built a Household Hazardous Waste collection facility, no additional monies are needed. If your city has no such facility, the cost to each town member is \$2.	Round 2 Dry Cleaning You need to have some dry cleaning done. You can choose an environmentally friendly cleaner that uses CO2 or water processing but it will cost you \$2 and no pollution points for each town member. If your town supported the loan program it will only cost \$1 and no pollution points per town member. You may choose to use a traditional dry cleaner, but it will cost \$1 and one pollution point for each town member.
Round 2 Question This disease is common and involves the narrowing of airways. Symptoms include coughing, wheezing, and difficulty breathing. This condition can be made worse by air pollution. What is this disease? ( <i>Answer: Asthma</i> ) For a correct answer, your team members may deduct \$1 for each town member from your cost total.	Round 2 Question In your yard, how can you reduce water usage and pollution from fertilizers and pesticides? (Answer: Use native plants) For a correct answer, each team member may deduct one point from the pollution point score.
Round 2         Question         The abbreviation for volatile organic compound is         (Answer: VOC)         For the correct answer, your team members may deduct one point for each town member from your pollution point score.	Round 2 Question True or false, houseplants can remove toxics such as formaldehyde from the air. <i>(Answer: True)</i> For a correct answer, each team member may deduct one point from the pollution point score.
Round 2 Question / Action True or false Many hazardous air pollutants such as benzene, formaldehyde, arsenic, and many others are found in cigarette smoke. (Answer:True) For every team member who pledges not to smoke you may deduct one point from the cost and one point from the pollution point score.	Round 2 Environment Bonus Many people in your town have begun composting instead of burning leaves and using the compost as fertilizer. Your team members may deduct one point per town member from your pollution total or \$1 per town member from your costs.

.

Cleaner Air Everywhere!	
Cleaner Air Everywhere!	

Round 3 Question / Action Name three things you can do to cut down on your home's energy usage. (Answer: Weatherizing, turning off the lights when you leave the room, using fluorescent bulbs, etc.) For three correct answers, every member on your team may deduct \$1 from your cost/fee pile or one point from your pollution point total.
Round 3 Uh Oh! You electric bill is due. If you have installed energy efficient bulbs in your town, the bill for your team is \$1 each. If you have old-fashioned incandescents, each team member will pay \$3.
Round 3 Uh Oh! If you have not approved an increase in electric rates to clean up your power plant, each player will pay \$2 for environmental cleanup.
Round 3 Uh Oh! Health Care Costs Pollution in the environment damages human health resulting in increased medical costs and time lost from work and school. If your team has fewer than an average of 3 pollution points in your environment, it will only cost \$1 per team member. If you have an average of 3 or more points, you will pay \$2 per town member.
Round 3 Question What are three examples of renewable energy? (Possible answers: wind, solar, biomass (ethanol), hydropower, geothermal, hydrogen) For three correct answers, each of your team members may deduct one point from your pollution score or \$1 each from your costs.



ROLL	COST	POLLUTION POINTS
1. Hybrid Car	\$4	<u>ـ</u>
2. New Energy Efficient Car	\$ ა	2
3. Used Car/ Good Maintenance	\$ 2	ω
4. Used Car / Poor Maintenance	\$ 1	4
5. Sport Utility Vehicle	\$ 5	თ


# Your car is

Your cost is \_\_\_\_

Your car pollution points are \_

# Notes on round cards played by other

This information will be useful in the wildcard portion of round three.



#### **Cleaner Air Everywhere**

Individual	Responses
------------	-----------

Student Name	Your Survey Scores					
Beginning Situation	(pollution points) Beginning of game		]			
Number on Die						
Type of Car	End of game					
Cost of Car \$ Pollution points (Beginning Survey Score)	Difference	+/-				
Total Individual Beginning Situation (Total = Add beginning survey score plus cost of car)	This total will be used at the end of the game					
Round One - Proposal # 1 Building a Mass Transit System My Vote:	m am Vote: □ Yes		No			
Round Two - Proposal #1 Offering Small Business Loans My Vote:			No			
Round Two - Proposal #2 Building a Household Hazardo My Vote:			No			
Round Three - Proposal #1 Power Plant Pollution Preven My Vote:			No			
Round Three - Proposal #2 Changing Lighting in Your To My Vote:			No			
Team Responses						
Name of Town						

Town Members


Action	Team Pollution Points	Team Costs, Fees, and Taxes	Explanation
Beginning Situation			Team Pollution Points = Total survey points plus vehicle pollution points for all town members. Team Costs/Fees = Total of all town member's car costs.
Round One Proposal YES / NO			Mass Transit Proposal - If this proposal passes it will increase taxes \$2 per town member.
Card One			Describe:

#### Team Responses (continued)

Action	Team Pollution Points	Team Costs, Fees, and Taxes	Explanation
Card Two			Describe:
Round One Team total			Total all columns for round one team total. The amounts should equal tokens on your Collection Mat.
End of Round One Average Team Total			Divide the total of the pollution points by the number of town members that played in this round. Do the same for the costs/ fees/taxes column.
Round Two Proposal #1 YES / NO			Small Business Loans - If this proposal passes it will cost each town member \$1, but you may deduct 1 point each from your pollution column.
Round Two Proposal #2 YES / NO			Household Hazardous Waste Facility - If this proposal passes it will cost each town member \$1.
Card One			Describe:
Card Two			Describe:
Round Two Team total			Total all columns for round two team total. The amounts should equal tokens on your Collection Mat.
End of Round Two Average Team Total			Divide the total of the pollution points by the number of town members that played in this round. Do the same for the costs/ fees/taxes column.
Round Three Proposal #1 YES / NO			Power Plant Pollution Prevention Measures - If this proposal passes it will cost each town member \$1 for higher electricity costs.
Round Three Proposal #2 YES / NO			Town Lighting - If this proposal passes it will cost each town member \$2, but you may also deduct 2 pollution points for each person.
Card One			Describe:
Wild Card			Your town chooses any card or action you have not already taken. Adjust score accordingly. Describe:
Round Three Team total			Total all columns for round three team total. The amounts should equal tokens on your Collection Mat.
End of Round Three Average Team Total		Costs/Fees/Taxes Final Avg.	Divide the total of the pollution points by the number of town members that played in this round. Do the same for the costs/ fees/taxes column.
Bonus Pre/Post Survey Scores Avg. Difference From Student Worksheets.	Pollution Final Avg.		Total the difference of pre/post survey results from all town members and divide by the number of members this is your team average.Subtract this from your pollution point total.
Grand Total			Enter the Final Averages from boxes above.
Final Town Score	Pollution Points Cost	s/Fees Total	Add the Grand Total scores together. This is the final score for your town.

© Missouri Botanical Garden, 2004. 3617 Grandel Square St. Louis Missouri 63108	)
Copies of materials may be reproduced for educational purposes only. Any publication, transmission and/or reproduction (electronic, paper or otherwise) must attribute Missouri Botanical Garden and the U.S. Environmental Protection Agency (U.S. EPA)	
Funding was provided by U.S. EPA, with generous support from Missouri Botanical Garden's EarthWays Center, and the 69 reviewers and partners.	EV
SEPA 💥 Missouri Botanical Garden	
SOURCES <sup>1</sup> EPA: Taking Toxics Out of the Air, EPA-452/K-00-002	
<sup>2</sup> http://www.epa.gov/air/aqtrnd97/brochure/toxicair.html	
<sup>3</sup> http://www.epa.gov/ttn/oarpg/t3/fact_sheets/utilfs.pdf	
<sup>4</sup> http://www.epa.gov/clearskies/OverviewSO2_NOx_Hg.ppt	
<sup>5</sup> http://www.epa.gov/ttn/oarpg/t3/fact_sheets/utilfs.pdf	
<sup>6</sup> http://www.epa.gov/clearskies/OverviewSO2_NOx_Hg.ppt	A Cla
<sup>7</sup> http://www.epa.gov/clearskies/OverviewSO2_NOx_Hg.ppt	-
<sup>®</sup> http://www.epa.gov/ttn/oarpg/t3/fact_sheets/utilfs.pdf	
<sup>9</sup> National Wildlife Federation, Clean the Rain, March 22, 2001, "Conservation Groups Unite to Fight Electric Industry's Attempts to Reverse Mercury Pollution Restrictions." Also found at http://www.epa.gov/clearskies/ OverviewSO2_NOx_Hg.ppt	
<sup>10</sup> http://www.epa.gov/clearskies/OverviewSO2_NOx_Hg.ppt	
<sup>11</sup> DOE – Energy Savers: Tips on Saving Energy & Money at Home, DOE/GO- 102000-1121, August 2001	
<sup>12</sup> DOE – Energy Savers: Tips on Saving Energy & Money at Home, DOE/GO- 102000-1121, August 2001	

Cleaner Air Everywhere!



A Classroom Game About Pollution Prevention

STUDENT BOOKLET

Cleaner Air Everywhere!	Follow-up Survey
Pollution has been a problem for a long time in the United States and around the world. The U.S. Environmental Protection Agency (USEPA) is the government agency responsible for protecting our country's air, land, and water from pollution that may harm human health. Federal laws, affecting all of the states, help to limit the amount of pollution that can be released into our environment.	<ul> <li>In the Air</li> <li>Where do you believe most air pollution come from?</li> <li>Where do you believe most and buses (mobile sources).</li> <li>Homes and small businesses (area sources).</li> <li>Large pollution sources such as factories and power plants (point sources).</li> </ul>
In this game, you will learn more about air pollution. Air pollution comes from natural and man-made sources. Humans have little control over natural sources such as volcanic eruptions, radon gas, and forest fires; therefore our focus is on the man-made sources of air pollution. When an air pollutant can damage human health, it is said to be hazardous. Hazardous air pollutants	<ul> <li>Which of the following statements do you believe to be most true?</li> <li>Air pollutants in the air</li> <li>1. Can pollute land and water.</li> <li>2. Stay in the air.</li> <li>Which of the following statements do you believe to be most true?</li> <li>1. What we do as individuals can reduce pollution.</li> <li>2. Pollution does not get better.</li> </ul>
can also be called <b>air toxics.</b> The <b>health risk</b> from pollution is difficult to determine. Risk from pollution is based on what pollutant you have been exposed to, how much of it you have been exposed to, and the length of exposure. Older adults, children, and people who have diseases such as asthma or heart disease are more sensitive to air pollution and are at higher risk of experiencing negative effects.	<ul> <li>The air in the city is <ol> <li>Much the same in the different neighborhoods.</li> <li>Much worse in some neighborhoods than others.</li> </ol> </li> <li>Much would you choose to get around? <ol> <li>Take mass transit bus/train or light rail/carpool/ walk, or ride my bike.</li> <li>Carpool or take mass transit sometimes.</li> </ol> </li> </ul>
Exposure to pollutants can cause symptoms ranging from those that are reversible and mild, such as irritated eyes or throat to more serious ones such as difficulty breathing. Sometimes, the effects can be much more serious such as irreversible damage to organs, cancer, and even death. Some toxics affect unborn babies and cause birth defects or cause changes to a person's DNA that may not show up until later in life.	<ul> <li>Shop 'til you drop</li> <li>When shopping, which is most important to you?</li> <li>1. Shopping only in stores that are close to home even if they don't offer the largest selection or the best price.</li> <li>2. Shopping at large stores because they have a better selection and lower prices.</li> <li>3. Shopping at many different stores even if some are out of the area.</li> </ul>
All of us are exposed to tiny quantities of toxic air pollutants everyday. Exposure to these small amounts usually does not bother most people; in fact you probably don't even notice it. Even though our exposure to hazardous air pollution may not be immediately dangerous, this topic deserves our attention. By learning more about toxic air pollution in our environment, we can reduce our exposure to it.	s time 1. 1. 1.
The sources of air pollution To identify where certain pollutants come from air pollution is categorized into three groups, mobile sources, area sources and point sources. In this game you will learn more about the sources of pollution and some choices that people can make for cleaner communities and better health.	products like bathroom cleaners and window cleaners. 2. Only read labels on products you are unfamiliar with. Products that are used in homes are safe when using common sense. 3. Not read labels on everyday products that everybody uses. Companies could not sell products if they were not safe.
	Total your points by adding the numbers in front of your responses

Total

After discussing this issue, your town will vote on this proposal. How will you vote? Yes, we should spend the money to improve our lighting. No, we should not spend the money to improve our lighting.	Proposal 2 Town Lighting Your town council has already voted to replace all the light bulbs in town. You must decide what type of light bulbs to use. If you use Edison- type, incandescent bulbs it will cost you no extra money. To outfit your town with compact fluorescent bulbs will cost \$2 per town member but you will deduct two points per member off your teams pollution total.	<ul> <li>Yes, we should incorporate additional pollution prevention measures at the power plant.</li> <li>No, we should not incorporate the additional measures.</li> </ul>	Option: Conduct an investigation on pollution deposition, see Connecting Activity #3: "Tiptoe Through the Toxics" After discussing this issue, your town will vote on this proposal. How will you vote?	Where is the pollution in your water coming from? Some people believe that it is medical waste leaking from a landfill. Others believe it is caused by air pollution. Is this possible?	<ul> <li>Proposal 1</li> <li>Power Plant Pollution Prevention Measures</li> <li>Additional pollution prevention measures can be taken by the power plant to reduce the pollution it produces. This proposal is to incorporate these measures. If these changes are made, it will cost each team member \$1 for higher electricity rates.</li> <li>High levels of mercury and other pollutants are being found in waterways and in some fish. Many neighboring area waterways are closed to fishing.</li> </ul>	Round Three Proposals Point Sources
	dizziness, respiratory irritation, unconsciousness, and death. Other mobile source pollutants are likely to cause cancer. EPA estimates that fifty-percent of all cancers that are attributed to outdoor sources of air toxics come from mobile sources. <sup>3</sup> Pollution from mobile sources is a major contributor to smog and ground level ozone.	Pollution from mobile sources also contains known or probable cancer- causing agents. Benzene found in petroleum products such as gasoline is a known cancer-causing chemical. Long-term exposure to low levels of benzene has caused various blood disorders and leukemia. <sup>2</sup> Short-term exposure to high amounts of benzene may cause headaches, drowsiness,		Pollutants in this group include hydrocarbons, carbon monoxide, nitrogen oxide, lead, particulate matter, and other toxic air pollutants, such as benzene, 1,3-butadiene, and formaldehyde.	What are mobile sources of air pollution? Mobile sources, (cars, trucks, buses, planes, trains, tractors, etc.) are responsible for half the air pollution in the United States. <sup>1</sup>	Round One: On the Road Mobile Sources of Air Pollution

To reduce the amount of mercury and other toxic pollutants produced by electric power plants that burn coal, cut down on electricity use. Replace your incandescent light bulbs with compact fluorescent bulbs and cut the energy	Compact fluoresecent	Incandescent or Edison-type bulb also known as a "regular" (ight bulb.	in them. Dispose of burned out bulbs properly by protecting them from breakage and sealing them in a plastic bag. Better still, find out if local recycling facilities will recycle the bulbs.		Turn out the lights when you leave	Support the development	sources such as solar, biomass, wind, hydrogen, geothermal, and hydropower.	
How can we reduce pollution from mobile sources?	If you were a driver, here are some actions you could take to reduce pollution.	In the summer, refuel vehicles during the cooler parts of the day to lessen impact of gas fumes.	Avoid topping off gas tanks, which releases gas fumes into the air and cancels the benefits of any anti-pollution devices on the pump.	Combine errands into one trip. This is called trip chaining.	1 2 3		Take mass transit, share a ride or car pool.	Carpooling can reduce the number of cars on the road and total miles driven. It can save you money, too.

ო

12

# sources? mercury and other pollutants from point What choices can we make to reduce



money and prevent pollution you use at home will save you Reducing the amount of energy

home.12 percent or more on your energy bill by openings to the outside, you can save 10 drafts. Seal all the seams, cracks and Inspect your home for energy wasting just reducing those air leaks in your

Some toxic chemicals enter mercury. Mercury is a toxic metal that can cause brain magnify. One example is the food chain and biodamage.



from mercury-contaminated waters. Limit the amount of fish you consume



Money Isn't All You're Saving

the items you use that symbol, which indicates the Look for the Energy Star<sup>™</sup> Be an educated consumer. minimize their use. require electricity and item is efficient. Consider


> car's life. improve gas mileage and extend your that your tires are properly inflated will tuneups, changing the oil, and making sure Maintaining your car by getting regular





travel at non-peak times of the day. Avoid areas of traffic congestion, or Traffic jams produce more pollution.

Ride your bike, walk, or run.



hybrid car that minimizes emissions Consider purchasing a more fuel-efficient vehicle or a

Round One Proposal Mobile Sources	Round Three: In the Air Point Sources of Air Pollution
<b>Proposal for a Mass Transit System</b> A proposal to improve your mass transit system is up for a vote.	What are point sources of air pollution? This round focuses on point sources. Point sources are those that produce large amounts of pollution and
If this proposal is approved it will increase taxes for each player by \$2.	are specific to one location. Point sources are responsible for 26 percent of our nation's air toxics. <sup>1</sup> These sources may release air toxics from smokestacks or vents and vanor leaks from pumps
Those in favor say: A better mass transit system will improve our air quality by reducing the number of cars on the road. Those against say: How do we know that the most air pollution comes from our cars? What about the pollution from factories. The polluters should be	valves, compressors, and other equipment used in facilities. Examples of some of these pollutants include dioxin, asbestos, and metals such as cadmium, mercury, chromium, and lead compounds. Some other toxic pollutants found in these emissions that contribute to ozone formation include acetaldehyde, benzene, formaldehyde, toluene, hexane, and styrene. <sup>2</sup> Point sources include large factories, refineries, and coal fired electric power generating plants.
paying for cleaner air. Why should the money come out of my pocket? Even if we build it. no one will use it.	What toxics are associated with coal fired power plants? Coal-fired power plants provide 50 percent of our nation's electricity. The pollution from these plants include 67 air toxics, including chromium, nickel, arsenic,
Option: Conduct an investigation to determine what percentage of pollution comes from mobile sources and how wind direction affects our potential exposure to pollutants, See Connecting Activity #1: "Pee Yew! Is that You?"	dioxins, and mercury. <sup>3</sup> These pollutants can travel hundreds of miles from their source. They may take the form of tiny solid particles or liquid droplets and remain in the air for years. They can return to the earth through wet and dry deposition. Wet deposition removes pollutants from the air and deposits them back on the Earth's surface in rain, snow, sleet, hail, or fog. In dry deposition, these particles simply fall onto land water surfaces without precipitation.
After investigating this issue, your town will vote on this proposal. How will you vote?	What health risks are associated with point source emissions? Pollution from point source emissions can affect serious respiratory illness and cause acid rain. Many pollutants deposited in lakes and streams reduces biodiversity and kill fish.
Yes, we should improve our mass transit system. No, we should not improve our mass transit system.	Why the big deal about mercury? Mercury may be the pollutant of greatest immediate health concern. <sup>8</sup> Mercury is a toxic metal and can cause brain damage, damage to the cardiovascular system, impaired motor and thinking skills, difficulty speaking and hearing, and problems with immune and reproductive systems.
	The most exposed populations are those who eat large amounts of fish. Almost 400,000 children born in the United States each year are at risk of brain damage due to mercury. <sup>9</sup> There are 42 states that have fish advisories warning about mercury

ŝ

9

the water, mercury enters the food chain. At each step of the food chain the mercury builds up contaminating plants, animals, and anything that eats them.

contamination.<sup>10</sup> Coal-fired power plants are responsible for approximately onethird of the man-made mercury emissions each year in the United States.<sup>5</sup> Once in

		spose of household hazardous waste. The considered the considered conside		al, it will cost each town member \$1 .	I nose in favor say: Having a permanent facility to take my household chemicals is	<ul> <li>Small businesses are willing to clean up their act, but they need money to replace and update old equipment. This proposal is to have the city provide low-cost loans to reduce their air and water pollution. If this proposal passes it will cost each town member \$1. But you may deduct 1 point per person from you pollution point total.</li> <li>After discussing this issue, your town will vote on this proposal. No, we should not provide low-cost loans to reduce pollution. No, we should not provide the loans.</li> <li>Proposal 2</li> <li>Mazardous Waste Facility</li> <li>Your city has no facility to dispose of household hazardous waste. The proposal is to build a permanent site within the city to collect these household waste products.</li> <li>If you pass this proposal, it will cost each town member \$1.</li> <li>Those in favor say: The chemicals luse around my home are safe and pose no harm to the environment.</li> <li>Option: Conduct an investigation on alternative cleaning products, See Connecting Activity # 2: "Are Household Chemicals Safe?"</li> <li>After investigating this issue, your town will vote on this proposal. How will you vote?</li> <li>No, we should not build the facility.</li> </ul>	<ul> <li>What are area sources of air pollution?</li> <li>All pollution that is not from a mobile source or from a point source is classified as an area source. Area sources are a broad category and include the pollution from our formes and small businesses. Other sources may be large but not specific to one location such as windblown farm dust or road dust. (Polint sources, covered in round thee, are those that produce large amounts of pollution but are specific to one location, such as a power plant or large factory. The amount of pollution coming from a single home or small business may not seem like much compared to a huge factory but when you multiply that pollution by the number of homes and small businesses, it really adds up! Area sources account for approximately 24 percent of air toxics.<sup>1</sup> While the pollution from area sources include dusts, so d. chemicals, netted, the ones we may have the most individual control over are the chemicals. A volatile chemical is on that evaporates easily at room temperature. Paint thinners and glues contain volatile chemicals used in drycleaning. Many household cleaners and some cosmetics contain volatile in drycleaning. Many household cleaners and some cosmetics contain volatile differences and space.</li> <li>Where are potentially harmful chemicals found in the home? Potentially harmful chemicals are released when burning fuels such as gasoline. products that have been manufactured with them. Cigarette smoke is a source of source of pollution from volatile chemicals.</li> <li>Mhat health risks are associated with exposure to chemical found in our farges? Used and intentions. Health effects vary greatly depending upon the type of chemical, the exposure level, and the source of chemical abuse (huffing or sniffing) of household products can result in evy and respiratory tractiritation, navesa, headches, dizziness, vision problems, and intentional abuse (huffing or sniffing) of household products can result in evy and respiratory tractiritation.</li> </ul>
		ssue, your town will vote on this proposal. provide low-cost loans to reduce pollution. not provide the loans. Many that e volatil Tetrac drycle label	by the account sproposal.	issue, your town will vote on this proposal. d provide low-cost loans to reduce pollution. I not provide the loans. I not	pollution. se	to businesses to help them reduce their air and water pollution. If this proposal passes it will cost each town member \$1. But you may deduct 1 point per person from your pollution point total.	specific to origination such as windowing the first case of sources, covered in round three, are those that produce is pollution but are specific to one location, such as a power The amount of pollution coming from a single home or si seem like much compared to a huge factory but when you
person from your	r person from your	not provide low-cost loans to reduce pollution. home that e loans. Many that e volatil Tetrac drycle label	provide low-cost loans to reduce pollution.       most home         not provide the loans.       Image: Construct of the loans of the loan	d provide low-cost loans to reduce pollution. I not provide the loans. I not provide the loans.	oollution.	After discussing this issue, your town will vote on this proposal. How will you vote?	by the number of homes and small businesses, it really account for approximately 24 percent of air toxics. <sup>1</sup> While sources include dusts, soot, chemicals, metals, etc., the
person from your on this proposal.	on this proposal.	not provide the loans.	not provide the loans.	I not provide the loans.	e The	Yes, we should provide low-cost loans to reduce pollution.	most individual control over are the chemical products w homes.
All po as an from your person from your on this proposal. Seem by the accoursource o reduce pollution.	on this proposal. to reduce pollution.		spose of household hazardous waste. The Inent site within the city to collect these	y dispose of household hazardous waste. The ianent site within the city to collect these	se The	No, we should not provide the loans.	Many household products contain volatile chemicals. A v that evaporates easily at room temperature. Paint thinne volatile chemicals such as toluene, xylene, and methyler
All po as an from your oreduce pollution. o reduce pollution. o reduce pollution. Many that e volati	on this proposal. source most to reduce pollution.		spose of household hazardous waste. The consinent site within the city to collect these	lispose of household hazardous waste. The anent site within the city to collect these	. The se	Proposal 2 Hazardous Waste Facility	Ietrachloroethylene/perchloroethylene (PERC) is a volat drycleaning. Many household cleaners and some cosmet label directions are followed, the products we use in our
person from your on this proposal. o reduce pollution. o reduce these collect these honder \$1 .	r person from your on this proposal. to reduce pollution. to reduce pollution. rdous waste. The collect these hold chemicals is	icals is	'cals is	nent facility to take my household chemicals is		important. Those analysis sav:	What health risks are associated with exposure to che
person from your on this proposal. o reduce pollution. lous waste. The collect these	on this proposal. to reduce pollution. rdous waste. The collect these hember \$1 .	cals is	cals is	anent facility to take my household chemicals is What	What	The chemicals I use around my home are safe and pose no harm to	homes?
person from your on this proposal. o reduce pollution. o reduce these collect these mber \$1 .	r person from your on this proposal. to reduce pollution. to reduce pollution. collect these collect these hender \$1 .	cals is no harm to	cals is no harm to	r: anent facility to take my household chemicals is I use around my home are safe and pose no harm to	luse around my home are safe and pose no harm to	the environment.	Not much is known about what health effects occur from usually found in homes. Health effects vary greatly depe
person from your or educe pollution. o reduce pollution. collect these collect these rold chemicals is	r person from your on this proposal. to reduce pollution. rdous waste. The collect these ehold chemicals is	cals is no harm to	cals is no harm to	anent facility to take my household chemicals is l use around my home are safe and pose no harm to nt.	l use around my home are safe and pose no harm to nt.	Option: Conduct an investigation on alternative cleaning products, See Connecting Activity # 2: "Are Household Chemicals Safe?"	cnemical, the exposure level, and the time someone is i
person from your or educe pollution. o reduce pollution. cluus waste. The collect these collect these s and pose no harm to aning products, See nicals Safe?"	r person from your on this proposal. to reduce pollution. for and pose no harm to eaning products, See micals Safe?"	cals is no harm to .?"	cals is no harm to ucts, See	ťo	to	After investigating this issue, your town will vote on this proposal. How will you vote?	Accidents and intentional abuse (nutring or snitting) or r result in eye and respiratory tract irritation, nausea, head problems, and memory loss. Serious damage to kidneys,
person from your on this proposal. o reduce pollution. o reduce pollution. indus waste. The collect these pollect these sollect these sollect these sollect these sollect these sollect these sollect these these sollect these sollect these so	<ul> <li>blep them reduce their air and water person from your town will cost each \$1.</li> <li>ssing this issue, your town will vote on this proposal.</li> <li>we should provide low-cost loans to reduce pollution.</li> <li>we should not provide the loans.</li> <li>ste Facility</li> <li>facility to dispose of household hazardous waste. The uild a permanent site within the city to collect these is proposal, it will cost each town member \$1.</li> <li>avor say:</li> <li>a permanent facility to take my household chemicals is ant.</li> <li>inst say:</li> <li>inst say:</li> <li>induct an investigation on alternative cleaning products, See cling Activity # 2: "Are Household Chemicals Safe?"</li> </ul>	ie products. <b>s proposal, it will cost each town member \$1 .</b> <i>avor say:</i> <i>y a permanent facility to take my household chemicals is</i> <i>ant.</i> <i>inst say:</i> <i>iemicals I use around my home are safe and pose no harm to</i> <i>ironment.</i> nduct an investigation on alternative cleaning products, See cting Activity # 2: "Are Household Chemicals Safe?" <b>ting this issue, your town will vote on this proposal. How</b>	s proposal, it will cost each town member \$1 . avor say: y a permanent facility to take my household chemicals is ant. inst say: emicals I use around my home are safe and pose no harm to ironment. nduct an investigation on alternative cleaning products, See cting Activity # 2: "Are Household Chemicals Safe?" ting this issue, your town will vote on this proposal. How	avor say: y a permanent facility to take my household chemicals is ant. inst say: iemicals I use around my home are safe and pose no harm to ironment. nduct an investigation on alternative cleaning products, See cting Activity # 2: "Are Household Chemicals Safe?" t <b>ing this issue, your town will vote on this proposal. How</b>	ant. inst say: iemicals I use around my home are safe and pose no harm to ironment. nduct an investigation on alternative cleaning products, See cting Activity # 2: "Are Household Chemicals Safe?" t <b>ting this issue, your town will vote on this proposal. How</b>	Yes, we should build the Household Hazardous Waste facility.	cause cancer.
person from your on this proposal. o reduce pollution. o reduce pollution. Collect these collect the	<ul> <li>blep them reduce their air and water</li> <li>proposal passes it will cost each</li> <li>\$1. But you may deduct 1 point per person from your</li> <li>total.</li> <li>sing this issue, your town will vote on this proposal.</li> <li>we should provide low-cost loans to reduce pollution.</li> <li>we should not provide the loans.</li> <li>ste Facility</li> <li>facility to dispose of household hazardous waste. The uild a permanent site within the city to collect these products.</li> <li>s proposal, it will cost each town member \$1.</li> <li>avor say:</li> <li>a permanent facility to take my household chemicals is inst say:</li> <li>inst say:</li> <li>induct an investigation on alternative cleaning products, See cling Activity # 2: "Are Household Chemicals Safe?"</li> <li>ting this issue, your town will vote on this proposal. How</li> </ul>	e products. <b>s proposal, it will cost each town member \$1.</b> <i>avor say:</i> <i>y a permanent facility to take my household chemicals is</i> <i>ant.</i> <i>inst say:</i> <i>emicals I use around my home are safe and pose no harm to</i> <i>ironment.</i> <i>nduct an investigation on alternative cleaning products, See</i> <i>cting Activity # 2: "Are Household Chemicals Safe?"</i> <i>ting this issue, your town will vote on this proposal. How</i> <b>should build the Household Hazardous Waste facility.</b>	s proposal, it will cost each town member \$1 . avor say: y a permanent facility to take my household chemicals is ant. inst say: emicals I use around my home are safe and pose no harm to vironment. nduct an investigation on alternative cleaning products, See cting Activity # 2: "Are Household Chemicals Safe?" ting this issue, your town will vote on this proposal. How should build the Household Hazardous Waste facility.	avor say: y a permanent facility to take my household chemicals is ant. inst say: remicals I use around my home are safe and pose no harm to ironment. nduct an investigation on alternative cleaning products, See cting Activity # 2: "Are Household Chemicals Safe?" tting this issue, your town will vote on this proposal. How the should build the Household Hazardous Waste facility.	ant. inst say: emicals I use around my home are safe and pose no harm to <i>vironment</i> . nduct an investigation on alternative cleaning products, See cting Activity # 2: "Are Household Chemicals Safe?" Iting this issue, your town will vote on this proposal. How the should build the Household Hazardous Waste facility.	No, we should not build the facility.	

ശ

to reduce our exposure to 9?	Read all labeling and follow directions. Be aware of what chemicals are contained in the products you use in and around your home.	directions. Cap products s are tightly when not in ou use in use.	Keep all household products out of the reach
minimum. is a component of gasoline. It is found in tobacco pplies, and auto emissions. Provide maximum cts containing benzene.	Do not mix household products unless directed on label. (Example: Mixing bleach and ammonia forms a poisonous gas.)	Reduce dust by changing your vacuum bag as recommended.	of children and away from pets.
ound in			
Use only approved containers for gasoline and other fuels.		Look for safer product substitutions i.e., toluene free nail polish remover, environmentally safer cleaners to cut grease, water based paint	s i.e., vironmentally based paint
water-based paints. Look for olatiles or no volatiles formulas.		products and enzyme-based drain cleaners. Many homemade cleaners are as effective as store-bought products and cheaper, too.	cleaners. ffective as ; too.
		Keep exposure to dry cleaning chemicals such as tetrachloroethylene/perchloroethylene, or PERC, to a minimum. In laboratory studies, this	micals such ylene, or studies, this
		chemical has been shown to cause cancer in animals. If your dry cleaned clothing has a strong chemical odor, do not accept it until it has been properly dried. Shop for environmentally friendly	e cancer in g has a strong l it has been ttally friendly
Avoid exposure to products containing <b>methylene chloride</b> , which is found in paint strippers, adhesive removers, and in some aerosol spray paints. It has been known to cause	oride, Id in	cleaners that do not use tetrachloroethylene or avoid drycleaning altogether.	ethylene or
cancer. Methylene chloride is converted to carbon monoxide in the body and can cause symptoms associated with carbon monoxide poisoning.	oxide carbon	Muscles	Minimize the use of
se plants clean emoving toxics		gas-po engin jobs th done l	gas-powered engines for some jobs that can be done by hand.
rmaldehyde. naintain plants to	Consider using a natural gas grill or a propane gas grill instead of a	sgrill or fa	, , , , , , , , , , , , , , , , , , ,
event pollution from fertilizers and ants that are native to your area.	grill, start the briquettes with a chimney-type fire starter instead of	la ead of	

What can be done to chemicals at home?

Keep exposure to benzene a min

Benzene causes cancer and is a ventilation while using products c smoke, stored fuels, paint suppli

Do not smoke. Many toxic che hazardous air pollutants foune such as benzene and arsenic tobacco smoke.



Use wate low volati

## Important:

containers according to label instructions. When in doubt, of household chemicals and To prevent pollution dispose contact your city hall or local health department.

Persons with allergies and asthma may also be affected by such as dust, pet dander and other pollutants in the home mold.



Some house pl the air by remc such as formal Properly maint reduce molds.





using lighter fluid.

